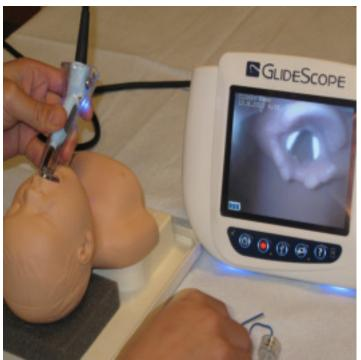
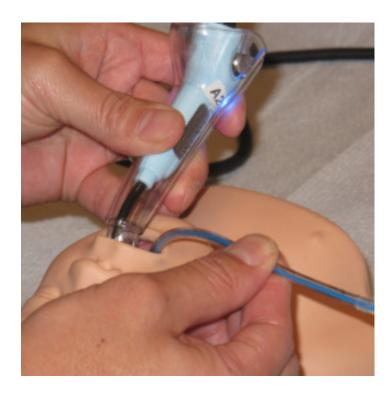
PEDIATRIC GLIDESCOPE INTUBATION



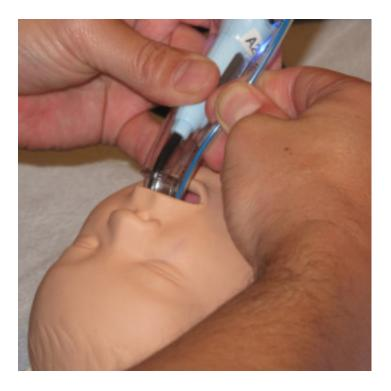


Step 1: Insert the Glidescope midline into the mouth and advance blade until epiglottis visualized

Step 2: With the tip of the blade in the vallecula gently elevate the Glidescope to bring vocal cords into view

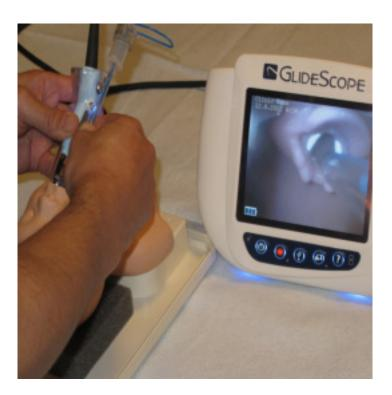


Step 3: Insert tube from right side of the mouth until tip of tube passes base of tongue



Step 4: Rotate the endotracheal tube in line with the laryngoscope blade until tip of tube visualized on monitor

PEDIATRIC GLIDESCOPE INTUBATION



Step 5: Advance tube through vocal cords and remove stylet